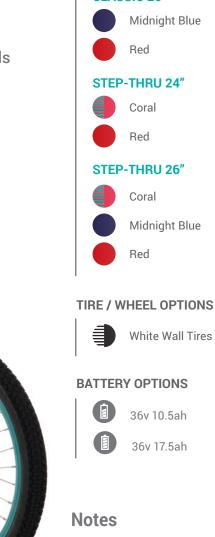
# **COMFORT CRUISER** CLASSIC 26" (\$1,995.00 to \$2,495.00) The Comfort Cruiser is the original Pedego. It's been turning heads and making people smile for ten years running. Notes

FRAME OPTIONS AND COLORS



When you buy a Pedego, you're investing in:



The peace of mind of an industry leading five year warranty




Smart design and exceptional quality that lasts



Friendly customer care that goes the extra mile



### **KEY FEATURES**



### MADE FOR YOU

The first thing you notice when you ride a Comfort Cruiser is how comfortable you feel. You'll swear it was made just for you – because it was!

### **USER-FRIENDLY**

The Comfort Cruiser is fully loaded with user-friendly features that make riding even more fun. We thought of everything!





### **BREATHTAKING PERFORMANCE**

- A whisper quiet, 500 watt motor delivers best in class acceleration and hill climbing. The sensation of power it gives you is exhilarating.

- A state-of-the-art 36 Volt battery uses the same advanced lithium-ion cells as an electric car. It can take you up to 45 miles on about 10 cents worth of electricity.



### SMALL DETAILS MAKE A BIG DIFFERENCE



**1. Comfort & Style** Cruiser frame geometry provides a comfortable, upright riding position.



2. Relaxed Handlebars Wide, swept back handlebars allow you to sit back and relax.



4. Rear Light

4

Built-in and rear light for your safety and convenience.



#### **5.** Quality Components

Disc brakes, seven gears, sturdy kickstand, heavy-duty spokes, and more.



3. Comfy Seat Soft saddle provides cushioning where it matters most.





Twist-and-go throttle, 5 levels of pedal assist, and LCD display with USB charger.



## **SPECIFICATIONS**

Electronics	
MOTOR	SILVER 36V BRUSHLESS GEARED REAR HUB MOTOR; 500 WATT NOMINAL POWER RATING; 35NM TORQUE; QUICK DISCONNECT CABLE WITH WATERPROOF CONNECTION.
BATTERY	36 VOLT 10 OR 15 AMP HOUR WITH PREMIUM LITHIUM ION 18650 CELLS;
CHARGER	3 AMP SMART CHARGER WITH INTERNAL FAN AND CHARGE INDICATOR LIGHT.
CONTROLLER	36 VOLT 18 AMP SINE WAVE CONTROLLER WITH CUSTOM PEDALSENSE® SOFTWARE AND WATERPROOF CONNECTIONS.
THROTTLE	TWIST AND GO THROTTLE WITH THREADED WATERPROOF CONNECTION.
TOP SPEED	20 MPH WITH MOTOR ASSISTANCE ONLY.
PEDALSENSE®	FREE RIDE MODE (NO POWER), FIVE LEVELS OF PEDAL ASSIST WITH THROTTLE OVERRIDE, AND THROTTLE ONLY MODE
DISPLAY	2.5" BACKLIT LCD SCREEN; 3 BUTTONS TO CONTROL ELECTRONICS, TOGGLE INFO DISPLAYED, AND CUSTOMIZE SETTINGS; USB CHARGING PORT; WATERPROOF THREADED CONNECTION; CUSTOM PEDALSENSE® SOFTWARE

#### Drivetrain

DERAILLEUR	SHIMANO ACERA RD-M360 7-SPEED, FULL METAL CONSTRUCTION AND TEFLON COATED BUSHINGS.
CASSETTE	SHIMANO HYPERGLIDE HG20 7 SPEED 12-32T; SMOOTH, LIGHT AND RELIABLE SHIFTING PERFORMANCE.
SHIFTER	SHIMANO FT55 TOURNEY RIGHT HAND THUMB SHIFTER WITH EASY TO READ GEAR DISPLAY.
BOTTOM BRACKET	68MM x 127.5MM SQUARE TAPER SPINDLE WITH SEALED CARTRIDGE BEARINGS; STEEL CUPS AND BODY.
CHAIN	SHIMANO HG40 1/2"x3/32" 128 LINKS WITH INNER PLATE CHAMFERING.
CRANK	SILVER 3 PIECE CRANK WITH 3/32" 44T INTEGRATED CHAINRING; 170MM FORGED ALUMINUM CRANK ARMS.
PEDALS	SILVER PEDEGO ALUMINUM PLATFORM PEDAL; 9/16" SPINDLE; POLYMER DU BUSHING; INTEGRATED PEDAL REFLECTORS.



## **SPECIFICATIONS**

#### **Brakes**

CALIPERS	SHIMANO BR-M375 MECHANICAL DISC BRAKES; INTUITIVE EASY TO USE ADJUSTABILITY; 5MM HEX INBOARD PAD ADJUSTMENT; INTEGRATED CABLE STOP WITH BARREL ADJUSTER.
LEVERS	TEKTRO ERGONOMIC LEVER WITH RUBBER FINGER PADDING; INTEGRATED LEFT HAND BELL; INTEGRATED MOTOR CUT OFF SWITCH FOR MAXIMUM SAFETY.
PADS	SHIMANO RESIN WITH STEEL BACKING PLATE; OE QUALITY FOR NO-COMPROMISE DISC BRAKE PERFORMANCE.
ROTORS	SHIMANO SM-RT26; 180MM DIAMETER; ANTI LOOSENING WASHERS FOR QUICK AND SECURE ASSEMBLY; DESIGNED FOR RESIN PADS.

#### Components

FRAME	6061-T6 ALUMINUM ALLOY; INTEGRATED REINFORCED REAR RACK FOR BATTERY AND STORAGE; INTERNAL CABLE AND WIRE ROUTING.
FORK	24" OR 26" RIGID CHROMOLY STEEL; 1 1/8" THREADED STEERER TUBE; DISC BRAKE AND FENDER MOUNTS.
HEADSET	SILVER 1 1/8" THREADED; EC34/28.6-26TPI   EC34/30.
SEATPOST	SILVER 28.6MM x 300MM RIGID SEATPOST.
SADDLE	STANDARD: CRUISER STYLE SADDLE; OPTIONAL: EXTRA WIDE CRUISER STYLE SADDLE WITH SOFT FOAM; REAR FACING PEDEGO LOGO; 265MM L x 265MM W.
RIMS	24" OR 26" EXTRA STRENGTH DOUBLE WALL LIGHTWEIGHT ALUMINUM ALLOY; 12G X 36 HOLE.
SPOKES	SILVER HEAVY DUTY 12 GAUGE STAINLESS STEEL SPOKES WITH BRASS NIPPLES.
GRIPS	STANDARD: BLACK WEAR RESISTANT PEDEGO GRIPS OPTIONAL: PEDEGO SYNTHETIC LEATHER GRIP WITH HAND STITCHING AND FOAM PADDING; COLOR MATCHED BALLOON PACKAGE.
HANDLEBAR	SILVER CRUISER STYLE; HI-TEN STEEL; 25.4MM STEM CLAMP DIAMETER; 26" CLASSIC 690MM WIDTH / 26" STEP THRU 620MM WIDTH / 24" STEP THRU 580MM WIDTH.
STEM	SILVER ALUMINUM QUILL STYLE; 100MM LENGTH; 30 DEGREE RISE; 25.4MM HANDLEBAR CLAMP DIAMETER; HEIGHT ADJUSTABLE 0-60MM; FOR 1 1/8" (28.6MM) THREADED STEERER TUBE.
TIRES	STANDARD: KENDA WHITE WALL 24" x 2.125" OR 26" x 2.3"; OPTIONAL: SCHWALBE FAT FRANK 26" x 2.35" WITH K-GUARD KEVLAR FLAT PROTECTION OR SCHWALBE BIG APPLE 24" x 2.0" WITH K-GUARD KEVLAR FLAT PROTECTION; SLIME INNER TUBE SEALANT; SCHRADER VALVE.



# **SPECIFICATIONS**

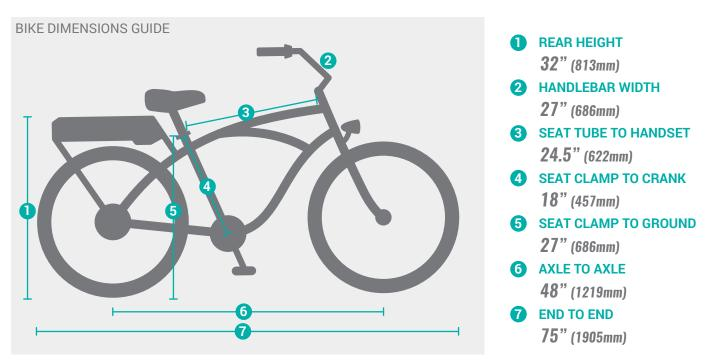
#### **Extras**

REAR: LED BUILT INTO BATTERY; POWERED AND CONTROLLED BY MAIN BATTERY VIA PUSH BUTTON.
SILVER ALUMINUM ALLOY CENTER KICKSTAND; ADJUSTABLE LENGTH COMPOSITE FOOT.
CUSTOM PEDEGO TOOL KIT: 6" ADJUSTABLE WRENCH (UP TO 15MM), 12/13G SPOKE WRENCH, T25 TORX WRENCH, 6MM HEX WRENCH, 5MM HEX WRENCH WITH #2 PHILLIPS SCREWDRIVER, 4MM HEX WRENCH.
STEP TRHU 26": 51.4 LB; CLASSIC 26": 51.4 LB.
36V/15Ah: 7.6 LB; 36V/10Ah: 7 LB.

\*All bicycle weights do not include a battery. Due to manufacturing tolerances of the individual components the overall bike weight may vary +/- 5%.

### **DIMENSIONS**

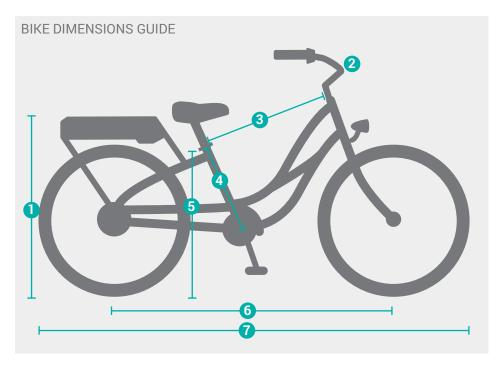
#### Comfort Cruiser Classic 26"



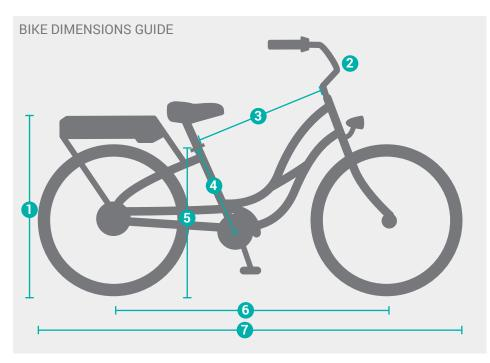


# DIMENSIONS

#### Comfort Cruiser Step-Thru 24"



#### Comfort Cruiser Step-Thru 26"



**REAR HEIGHT** 29" (737mm)

- 2 HANDLEBAR WIDTH 23" (584mm)
- **3** SEAT TUBE TO HANDSET 22" (559mm)
- 4 SEAT CLAMP TO CRANK 14" (356mm)
- 5 SEAT CLAMP TO GROUND 24" (610mm)
- 6 AXLE TO AXLE 45" (1143mm)
- **END TO END 69**" (1753mm)

- REAR HEIGHT 31" (787mm)
- 2 HANDLEBAR WIDTH 25" (635mm)
- **3 SEAT TUBE TO HANDSET 24.25**" (616mm)
- SEAT CLAMP TO CRANK 16" (406mm)
- **5** SEAT CLAMP TO GROUND 27" (686mm)
- 6 AXLE TO AXLE 48" (1219mm)
- 7 END TO END 75" (19050mm)

